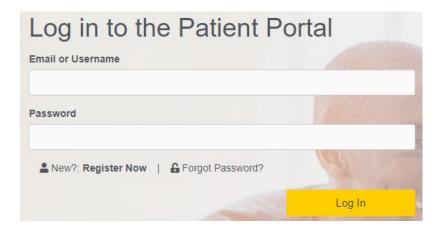
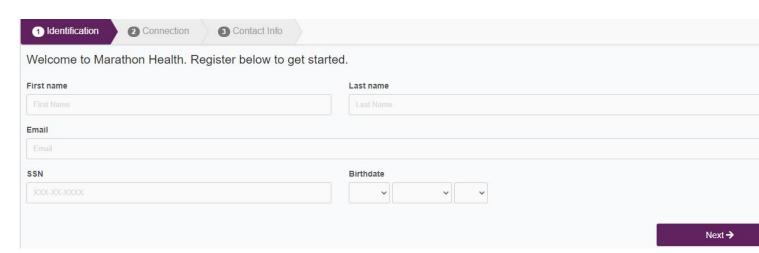


Marathon Health Patient Portal: How to Register

1. Visit the Patient Portal at member.ourhealth.org/sign_in and click "Register Now"



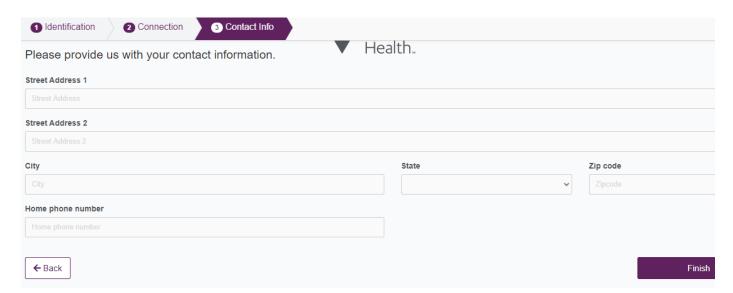
2. Enter your first name, last name, email, social security number (optional), and birthdate. Then, click "Next"



3. Provide your employer name (State of Indiana) and member type (employee/spouse/dependent). Then, click "Next"



4. Enter your contact information. Then, click "Finish"



5. Your Patient Portal registration is now processing.

